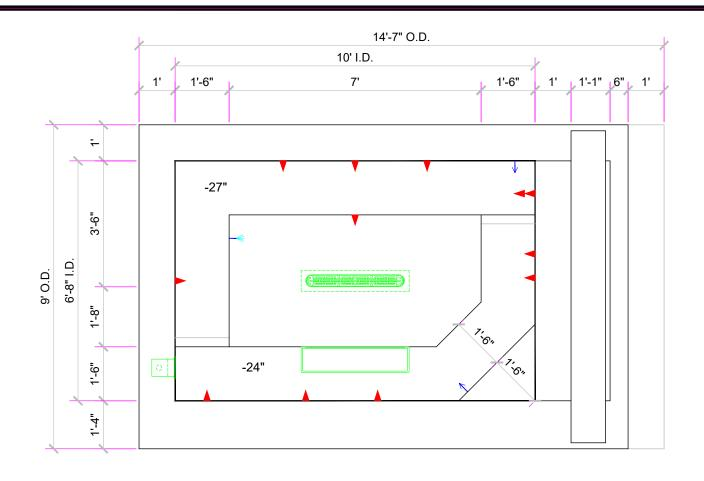
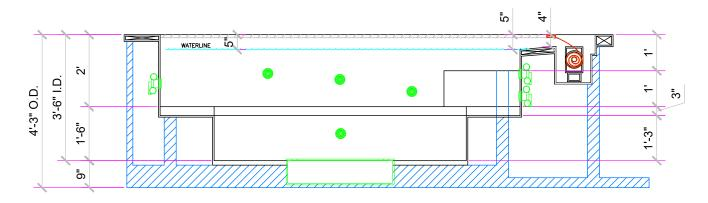
| SPECIFICATIONS | | | | | | |
|-----------------------------|--------------|--|--|--|--|--|
| SHELL WEIGHT: | 2700 LBS. | | | | | |
| WATER WEIGHT: | 10975 LBS. | | | | | |
| TOTAL SHELL & WATER WEIGHT: | 13675.5 LBS. | | | | | |
| WATER VOLUME: | 176 Cu.Ft. | | | | | |
| WATER GALLONS: | 1316 GAL. | | | | | |
| SURFACE AREA: | 66.6 SQ. FT. | | | | | |
| ICC ES LISTED #: | PMG-1161 | | | | | |





APPROVED

ALL DIMENSIONS SUBJECT TO 1/4" TOLERANCES

These drawings, concepts, and details contained herein are the original proprietary designs of NESPA ENTERPRISES INC., developed over many years of experience in the industry and as 2800 Richter Ave. Ste. C Oroville, CA 95966 such are protected by the copyright laws of the United States Government. Reproduction of any of the above without written permission to do so by NESPA ENTERPRISES INC., is illegal,

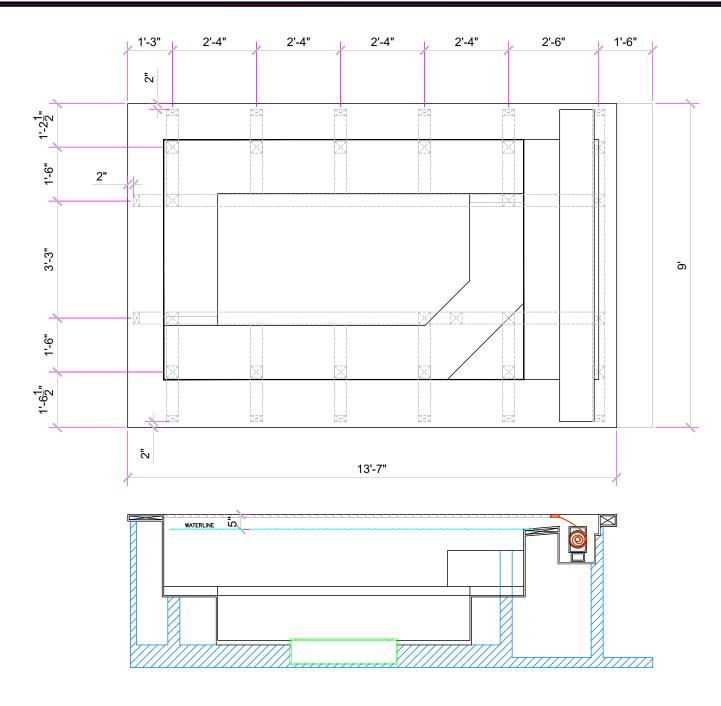
Fax: (530) 534-9915

Office: (530) 534-9910 E-Mail:jim@tiledspas.com Web Site:www.tiledspas.com



| | | | | | DWG | TYPE | | |
|---|------|------|------|------------|------|------|------|----|
| 0 | 1/4 | 1/2 | 3/4 | //// 1" | | | | SE |
| | DATE | | | | SHEE | Т | | |
| | | 6/22 | /201 | 8 | | PAGE | 1 OF | 6 |

SD



APPROVED

ALL DIMENSIONS SUBJECT TO 1/4" TOLERANCES

These drawings, concepts, and details contained herein are the NESPA ENTERPRISES INC. original proprietary designs of NESPA ENTERPRISES INC., developed over many years of experience in the industry and as 2800 Richter Ave. Ste. C Oroville, CA 95966 such are protected by the copyright laws of the United States Government. Reproduction of any of the above without written permission to do so by NESPA ENTERPRISES INC., is illegal

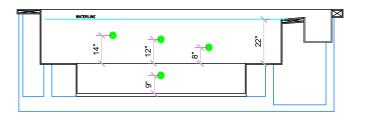
Office: (530) 534-9910 Fax: (530) 534-9915 E-Mail:jim@tiledspas.com Web Site:www.tiledspas.com

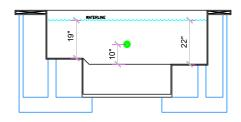


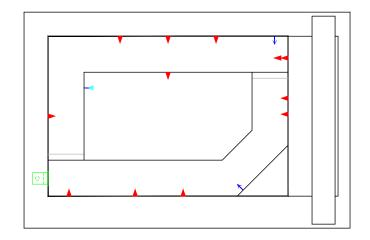
| SCALE 3/8" = 1' | | | | | 2 |
|--------------------|---|-----|-----|-----|---|
| | Ó | 1/4 | 1/2 | 3/4 | |
| | | | | | 1 |

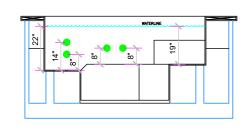
DWG TYPE __1" Skid Layout SHEET PAGE 2 OF 6

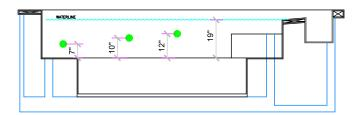
6/21/2018











APPROVED

These drawings, concepts, and details contained herein are the original proprietary designs of NESPA ENTERPRISES INC., developed over many years of experience in the industry and as such are protected by the copyright laws of the United States Government. Reproduction of any of the above without written permission to do so by NESPA ENTERPRISES INC., is illegal



| If print | ing | as | a | PDF: | |
|-----------------------|------|----|---|------|---|
| Page <u>S</u> caling: | None | | | | ¥ |

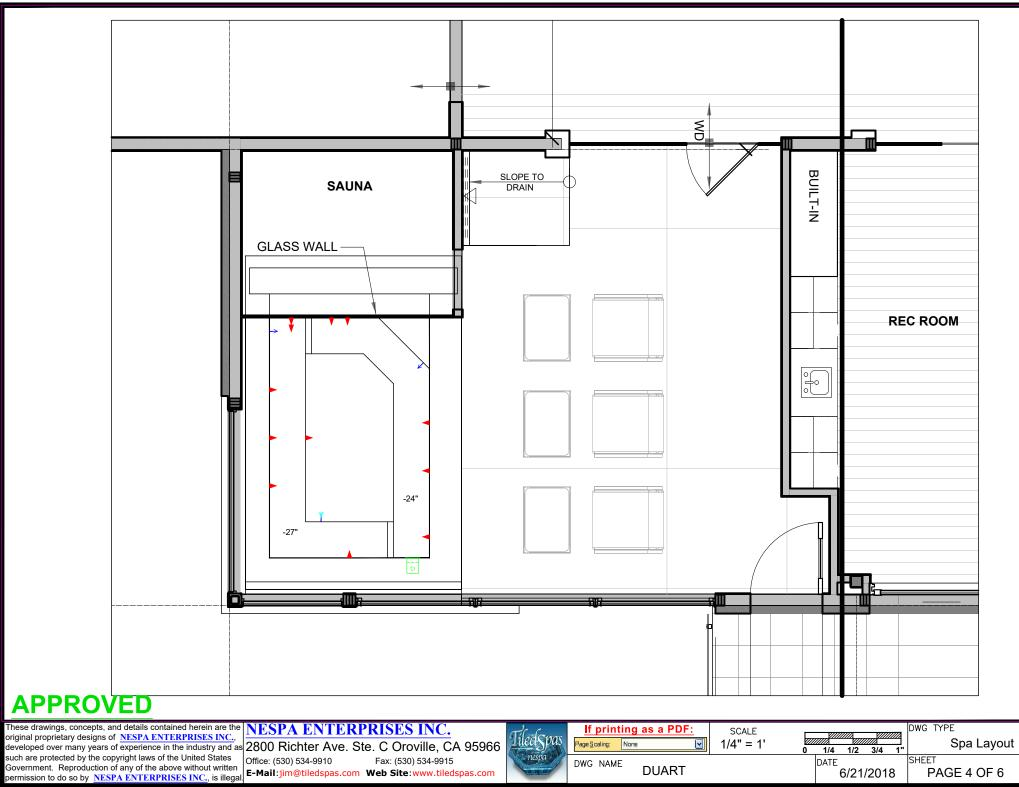
SCALE 1/4" = 1' 1/4 1/2 3/4 1"

DWG TYPE Jet Detail

DWG NAME **DUART**

6/21/2018


SHEET PAGE 3 OF 6





1/4" = 1' 1/4 1/2 3/4 1" 6/21/2018

Spa Layout SHEET PAGE 4 OF 6



DalTile - ColorWave - CW27 Winter Blues - 1X1

APPROVED

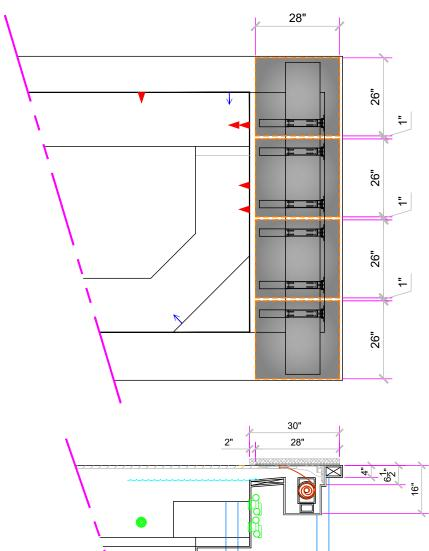
These drawings, concepts, and details contained herein are the original proprietary designs of NESPA ENTERPRISES INC., developed over many years of experience in the industry and as 2800 Richter Ave. Ste. C Oroville, CA 95966 such are protected by the copyright laws of the United States Government. Reproduction of any of the above without written E-Mail:jim@tiledspas.com Web Site:www.tiledspas.com permission to do so by NESPA ENTERPRISES INC., is illegal.

Office: (530) 534-9910 Fax: (530) 534-9915

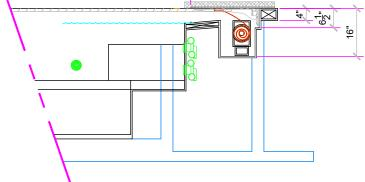


SCALE N/A 1/4 1/2 3/4 1"

DWG TYPE TILE Detail SHEET PAGE 5 OF 6 6/21/2018



Auto Cover Color: Charcoal Grey



APPROVED

These drawings, concepts, and details contained herein are the original proprietary designs of NESPA ENTERPRISES INC., developed over many years of experience in the industry and as 2800 Richter Ave. Ste. C Oroville, CA 95966 such are protected by the copyright laws of the United States Government. Reproduction of any of the above without written permission to do so by NESPA ENTERPRISES INC., is illegal.

NESPA ENTERPRISES INC.

Office: (530) 534-9910 Fax: (530) 534-9915

E-Mail:jim@tiledspas.com Web Site:www.tiledspas.com



| SCALE | | | | | | | |
|-----------|--|--|--|--|--|--|--|
| 3/8" = 1' | | | | | | | |

1/4 1/2 3/4 1"

DWG TYPE Cover Detail

6/22/2018

SHEET PAGE 6 OF 6



AS-BUILT

These drawings, concepts, and details contained herein are the original proprietary designs of NESPA ENTERPRISES INC., developed over many years of experience in the industry and as such are protected by the copyright laws of the United States Government. Reproduction of any of the above without written permission to do so by NESPA ENTERPRISES INC., is illegal



| SCALE N/A | | | | | | DWG | TYPE | _ |
|--------------|---|------|-----|-----|----|------|------|---|
| IN/A | 0 | 1/4 | 1/2 | 3/4 | 1" | | | |
| · · | | DATE | | | | SHEE | Т | |

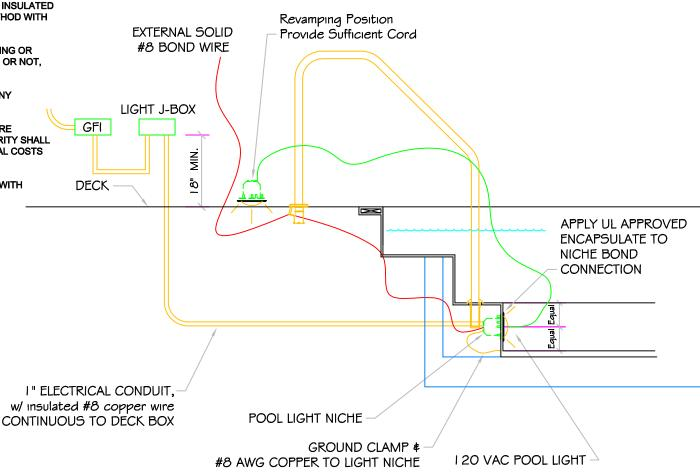
8/14/2018

EQ ID SHEET PAGE 1 OF 1

POOL BONDING REQUIREMENTS:

- 1. THE FOLLOWING PARTS SHALL BE BONDED TOGETHER AND CONNECTED TO THE COMMON BONDING GRID.
 - A. ALL THE METALLIC PARTS OF THE POOL STRUCTURE INCLUDING COPYING STONES, DECK, PERMANENT PLAY STRUCTURES, PERMANENT EXERCISE STRUCTURES.
 - B. ALL METAL FITTINGS WITHIN OR ATTACHED TO THE POOL STRUCTURE
 - C. METAL PARTS ASSOCIATED WITH THE POOL WATER CIRCULATING SYSTEM, INCLUDING PUMPS, FILTERS, AND HEATERS.
 - D. METAL PARTS ASSOCIATED WITH POOL COVERS
 - E. METAL SHEATHED CABLES AND RACEWAYS, METAL PIPING AND ALL FIXED METAL PARTS WITHIN 5 FEET HORIZONTALLY OF INSIDE WALLS OF POOL AND WITHIN 12 FEET ABOVE MAXIMUM WATER LEVEL OF POOL.
 - F. METAL PARTS ASSOCIATED WITH OBSERVATION STANDS, TOWERS, PLATFORMS, AND DIVING STRUCTURES.
- 2. BONDING CONDUCTORS SHALL BE MINIMUM #8 SOLID COPPER, INSULATED E.C. SHALL COORDINATE APPROVED CONNECTOR TYPE AND METHOD WITH LOCAL ELECTRICAL AND/ OR POOL INSPECTOR.
- 3. SPECIFIC MANUFACTURER'S INSTRUCTIONS REGARDING BONDING OR GROUNDING OF POOL EQUIPMENT, WHETHER INDICATED HEREIN OR NOT, SHALL BE STRICTLY FOLLOWED.
- 4. THE COMMON BONDING GRID SHALL NOT BE CONNECTED TO ANY ELECTRICAL DISTRIBUTION EQUIPMENT.
- 5. ANY PARTS IN ADDITION TO THOSE DESCRIBED HEREIN THAT ARE INDICATED BY POOL CONTRACTOR OR LOCAL INSPECTION AUTORITY SHALL BE BONDED TO THE COMMON BONDING GRID WITH NO ADDITIONAL COSTS INCURRED BY THE OWNER.
- 6. THE ELECTRICAL CONTRACTOR SHALL COORDINATE BONDING WITH GENERAL CONTRACTOR.

LIGHT DETAIL



ALL DIMENSIONS SUBJECT TO 1/4" TOLERANCES

These drawings, concepts, and details contained herein are the original proprietary designs of NESPA ENTERPRISES, developed over many years of experience in the pool and spa industry and as such are protected by the copyright laws of the United States Government. Reproduction of any of the above without written permission to do so by NESPA ENTERPRISES, is illegal.

NESPA ENTERPRISES INC.

2800 Richter Ave. Ste. C Oroville, CA 95966

Office: (530) 534-9910 Fax: (530) 534-9915
E-Mail:sales@tiledspas.com Web Site:www.tiledspas.com



SIZE A

DWG NAME

DETAILS

DWG TYPE

Detail

SCALE 1/2" = 1'

DATE 7/24/2008

SHEET P

PAGE 1 OF 1