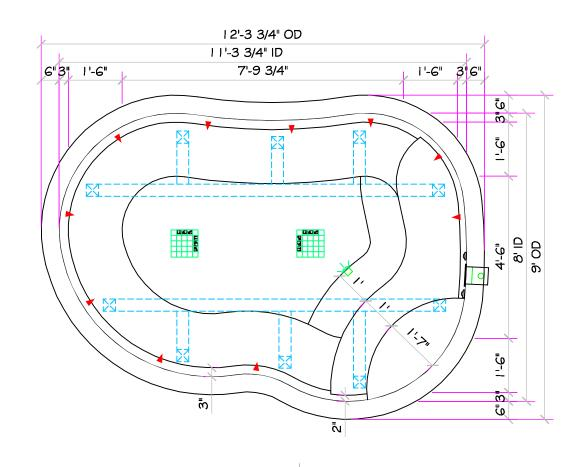
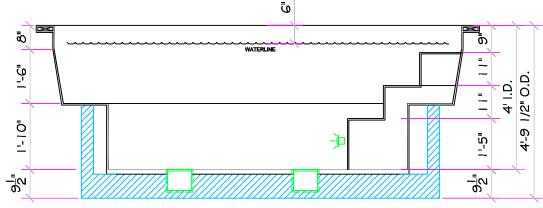
SPECIFICATIONS		
DRY WEIGHT:	3000 LBS.	
TOTAL WEIGHT:	14412 <b>LBS.</b>	
WATER:	1368.8 <b>GAL.</b>	
VOLUME:	183 <b>Cu.Ft</b>	
WEIGHT:	11412 <b>LBS</b> .	
SURFACE AREAS	18 SQ. FT.	
IAPMO#	1138	
FDA#:	2030305	



W/ EQUALIZER, NSF APPROVED





## \*ALL DIMENSIONS SUBJECT TO 1/4" TOLERANCES\*

These drawings, concepts, and details contained herein are the original proprietary designs of NESPA ENTERPRISES, developed over many years of experience in the pool and spa industry and as such are protected by the copyright laws of the United States Government. Reproduction of any of the above without written permission to do so by NESPA ENTERPRISES, is illegal.

## NESPA ENTERPRISES INC.

2800 Richter Ave. Ste. C Oroville, CA 95966

Office: (530) 534-9910 Fax: (530) 534-9915
E-Mail: sales@tiledspas.com Web Site: www.tiledspas.com



SIZE	DWG	TYPE
Α		SPA SD6

DWG NO.

JOHNSTON

SHEET

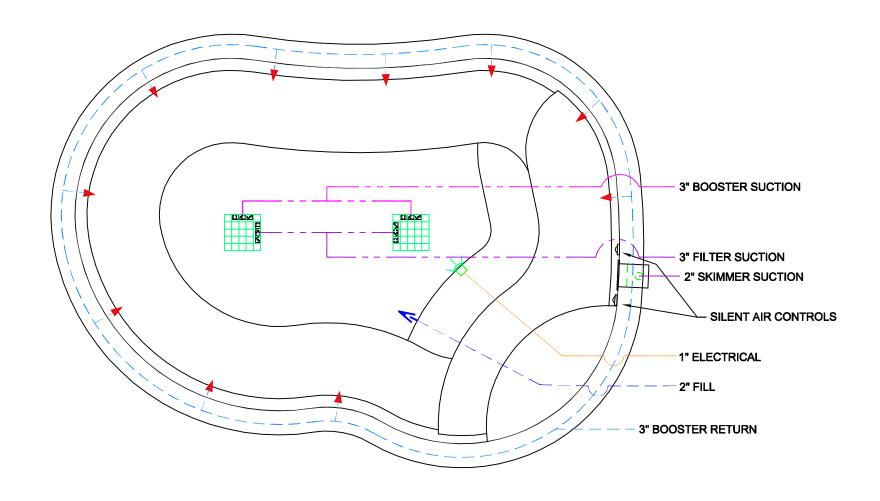
6

REV

SCALE 3/8" = 1'

DATE 3/27/2007

PAGE 1 OF 6



\*ALL DIMENSIONS SUBJECT TO 1/4" TOLERANCES\*

These drawings, concepts, and details contained herein are the original proprietary designs of NESPA ENTERPRISES, developed over many years of experience in the pool and spa industry and as such are protected by the copyright laws of the United States Government. Reproduction of any of the above without written permission to do so by NESPA ENTERPRISES, is illegal.

NESPA ENTERPRISES INC.

2800 Richter Ave. Ste. C Oroville, CA 95966 Office: (530) 534-9910 Fax: (530) 534-9915

E-Mail:sales@tiledspas.com Web Site:www.tiledspas.com



A SPA PLUMBING

DWG NO.

JOHNSTON

6

REV

SCALE 1/2" = 1'

DATE 3/27/2007

SHEET PAGE 2 OF 6

