PLAN APPROVAL DOCUMENTATION

DRAWING REVISION HISTORY

SHEET 1 - SPA SD

 REV NOTE: 7/9 - SD2 added jets - 10" lip - Halogen Light

 Changed skid design - added handrail

 REV NOTE: 11-26 Changed spa size to 11' I.D.

REV NOTE: 12-06 Moved Skimmer Location Widened Lip

REV NOTE: 12-11 Lengthened Handrail

REV NOTE: 4-24 Added Rail (By others) REV NOTE: 7-24 Revised Main Drains

REV NOTE: 08 -14 Revised Lip-Flipped Steps to other side

SHEET 2 - SPA PLUMBING-Suction

REV NOTE:7/9 - Changed water fill locationREV NOTE:11-26 Changed spa size to 11' I.D.REV NOTE:12-06 Moved Skimmer LocationREV NOTE:7-24 Revised Main DrainsREV NOTE:8-28 Revised Skid Height

SHEET 3 - SPA PLUMBING-Return

REV NOTE: 7/9 - changed Filter Return designREV NOTE: 11-26 Changed spa size to 11' I.D.REV NOTE:12-06 Moved Skimmer LocationREV NOTE:12-11 Moved Levelor Location

SHEET 4 - SPA Detail

REV NOTE: 7/9 - added Main Drain detail changed 8" Lip To 10" Lip

REV NOTE: 11-26 Changed spa size to 11' I.D. REV NOTE: 12-7 Revised Lip Details REV NOTE: 08 -14 Added Skimmer Detail s

SHEET 5 - WATERFILL

REV NOTE: 7/9 - added WaterFill Detail

SHEET 6 - WATERFILL Detail REV NOTE: 12/11 - added WaterFill Detail

SHEET 7 - HANDRAIL

REV NOTE: 7/9 - added Handrail Detail REV NOTE: 12-11 Lengthened Handrail

SHEET 8 - SPA TILE DETAIL

REV NOTE: 11-26 Changed spa size to 11' I.D. REV NOTE: 4-24 Added Tile Detail

I approve the above drawings X ___

Date:_

Any changes to these plans from here forward shall be directed in writing to Nespa.

SPA FABRICATION AUTHORIZATION

Nespa's engineering and structural manufacturing departments may find it necessary to make slight adjustments (= 1") to your spa.

This may include the size of the spa (OD/ID), tile cuts, depths, jet location, bench steps etc. These adjustments must be made in the primary stages of building the spa. The adjustments are generally made to ad structural and aesthetic integrity to the vessel. IE: balance of supporting gussets (exterior) and less tile cuts/ symmetrical cuts, grout lines, etc. (interior)

Please initial next to the following number that describes your project needs.

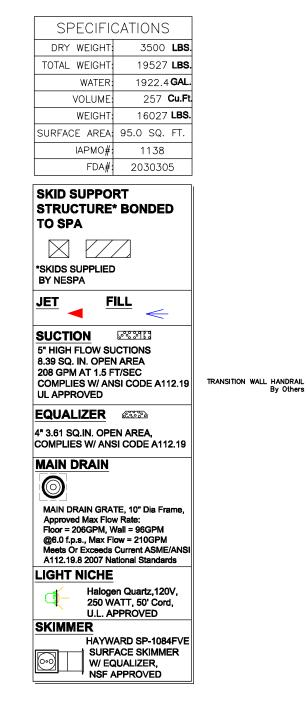
1. <u>YES</u>, I understand adjustments need to be made. Nespa will use their expertise to make these adjustments as needed. I give them the authority to make changes. I will receive final accurate drawings prior to receipt of spa or spa hole construction (if changes were made to the size)

<u>2. NO,</u>

No changes can be made even under 1". Dimensions are fixed. More tile cuts may be needed, Structural supports may be altered to accommodate.

3. Nespa will need to contact us for any changes to spa dimensions prior to continued spa fabrication.

NESPA ENTERPRISES INC. 2800 Richter Ave. Suite C Oroville, CA 95966	size A	DWG NAME	TLA	ND STATE UN	۸IV	DWG TYPE REV	
Office: (530) 534-9910 Fax: (530) 534-9915 E-Mail: sales@tiledspas.com Web Site: www.tiledspas.com	SCALE	N/A	DATE	8/28/2008	SHEET	Revision History	
These drawings, concepts, and details contained herein are the original proprietary designs of NESPA ENTERPRISES, developed over many years of experience in the pool and spa industry and as such are protected by the copyright laws of the United States Government. Reproduction of any of the above without written permission to do so by NESPA ENTERPRISES, is illegal.							



ALL DIMENSIONS SUBJECT TO 1/4" TOLERANCES

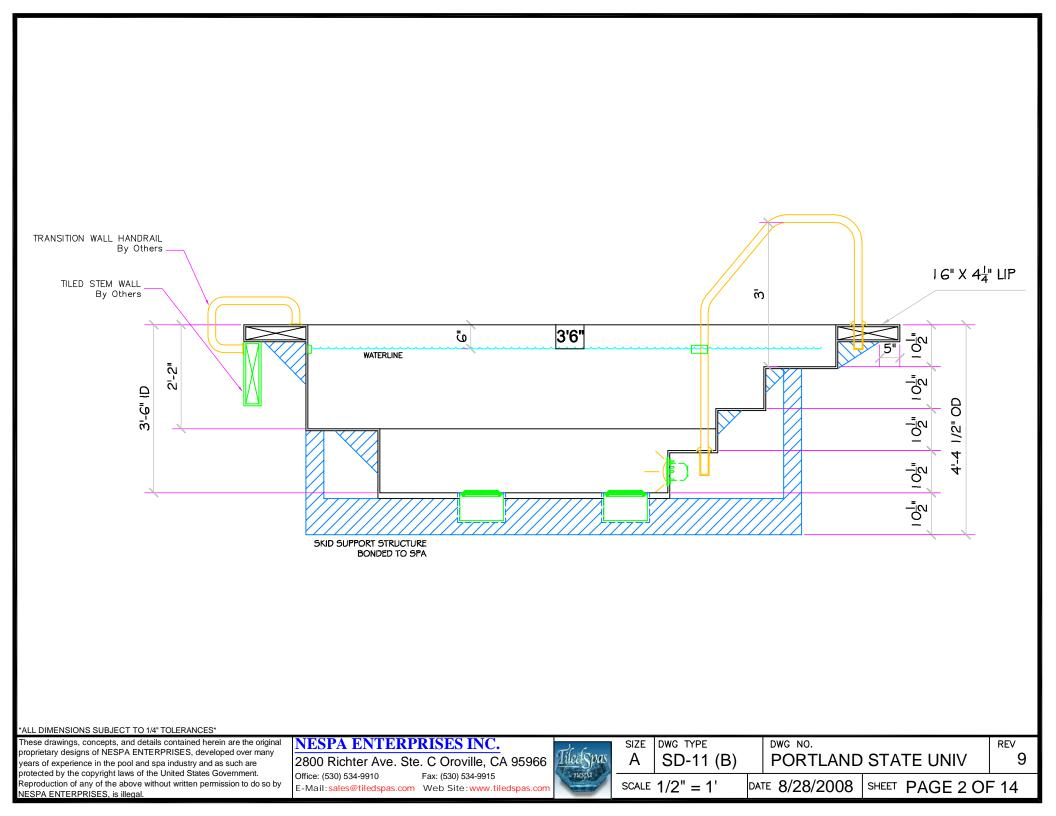
These drawings, concepts, and details contained herein are the original proprietary designs of NESPA ENTERPRISES, developed over many years of experience in the pool and spa industry and as such are protected by the copyright laws of the United States Government. Reproduction of any of the above without written permission to do so by NESPA ENTERPRISES, is illegal.

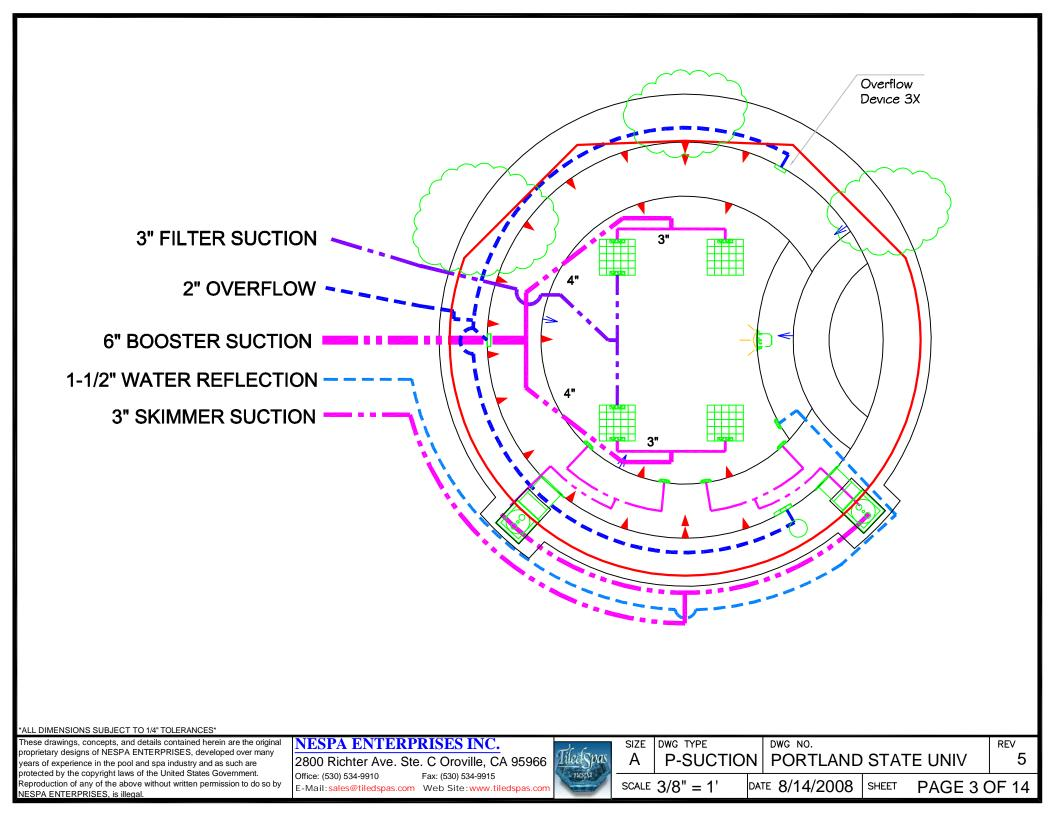
L HANDRAIL By Others									11-4" 13-8" OD	
,	l'-4"	1'-6"	/	6'		12" 12"	I'-6"	1'-4"		
NESPA ENT	ERPRI	ISES IN(C.	SIZE	DWG TYPE		DWG NO.			REV
2800 Richter Av Office: (530) 534-9910	e. Ste. C	C Oroville, x: (530) 534-991	CA 95966	edSpas nespa	SD-11 3/8" = 1	· · /				9
E-Mail:sales@tiledsp	as.com W	ed Site:www	culeaspas.com	SUAL	- 3/0 = 1		- 1 1/ 10/2		■ PAGE 1 (JF 14

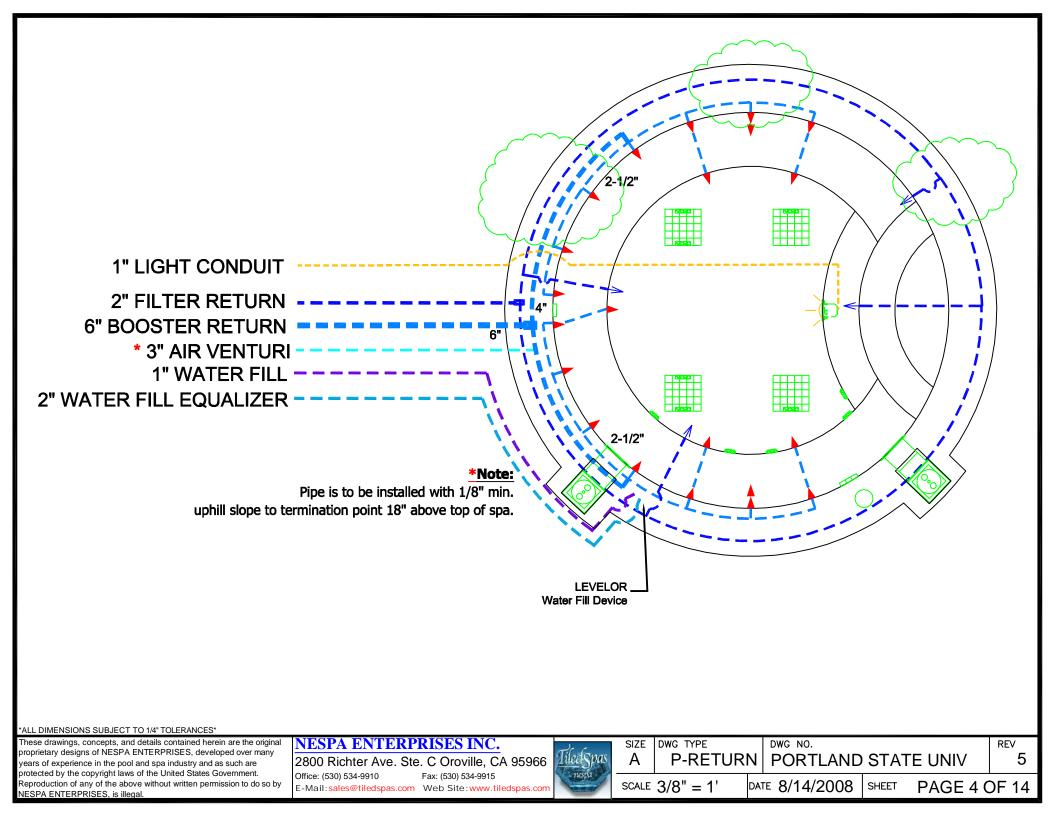
4

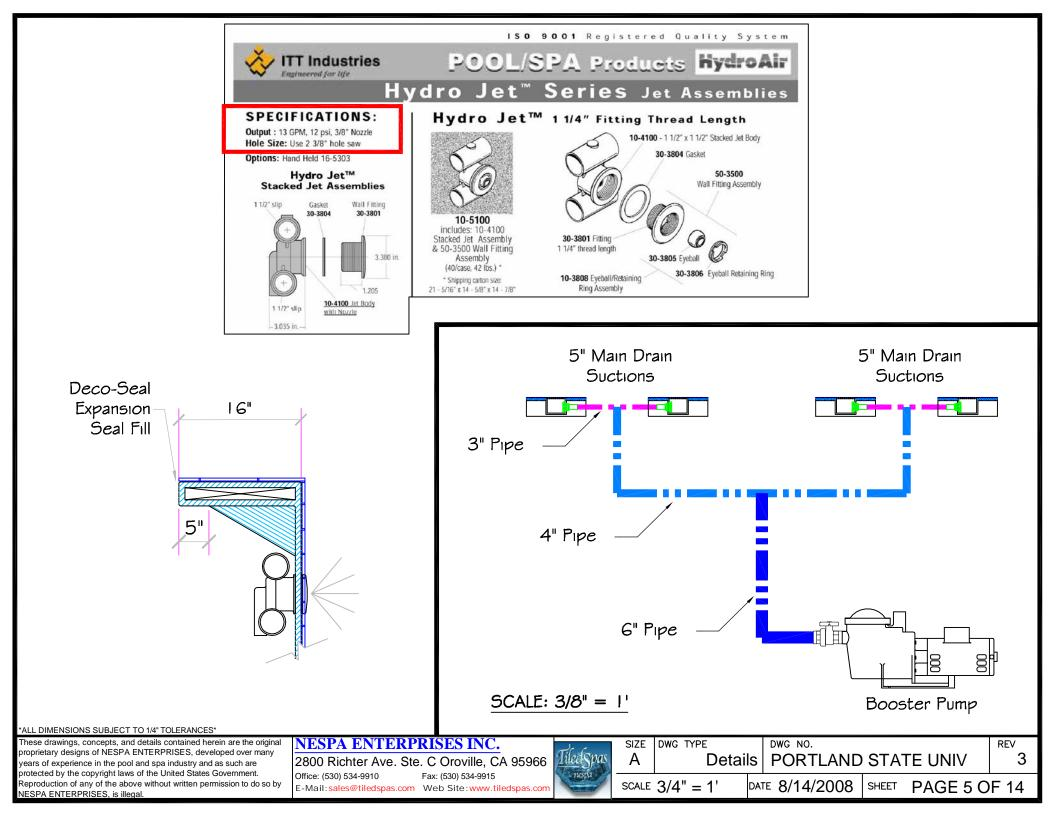
ō

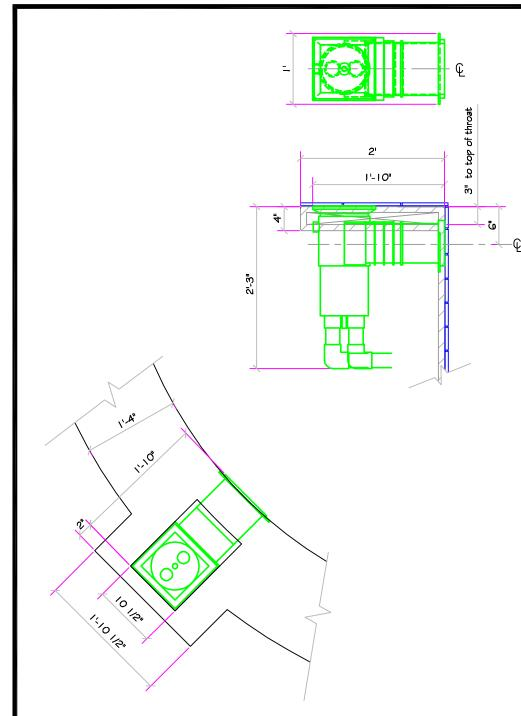
22













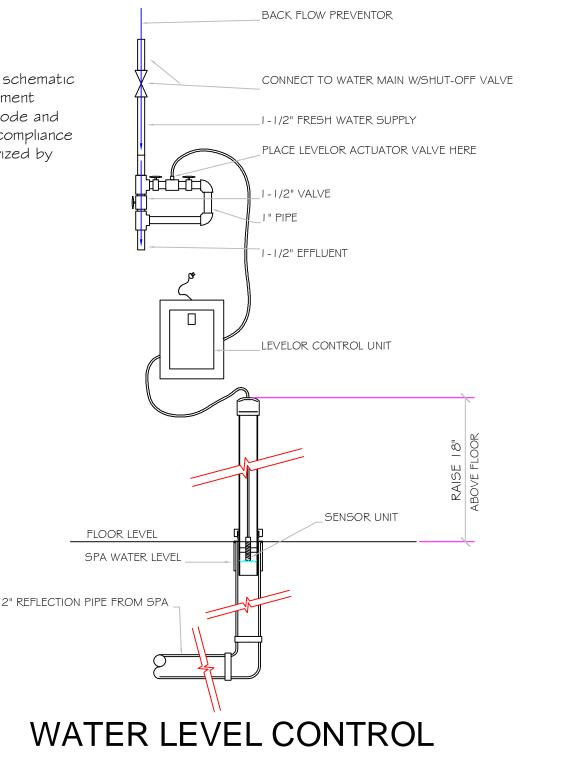
ALL DIMENSIONS SUBJECT TO 1/4" TOLERANCES

These drawings, concepts, and details contained herein are the original proprietary designs of NESPA ENTERPRISES, developed over many years of experience in the pool and spa industry and as such are protected by the copyright laws of the United States Government. Reproduction of any of the above without written permission to do so by NESPA ENTERPRISES, is illegal.

inal ıy	NESPA ENTERP 2800 Richter Ave. Ste	RISES INC. . C Oroville, CA 95966	<u>TiledSpas</u>	size A	DWG TYPE Details (2	DWG NO. PORTLAND	STATE UNIV	^{REV}
b by	Office: (530) 534-9910 E-Mail:sales@tiledspas.com	Fax: (530) 534-9915 Web Site:www.tiledspas.com	nespa	SCALE	3/4" = 1'	DATE 8/14/2008	SHEET PAGE 6 O	F 14

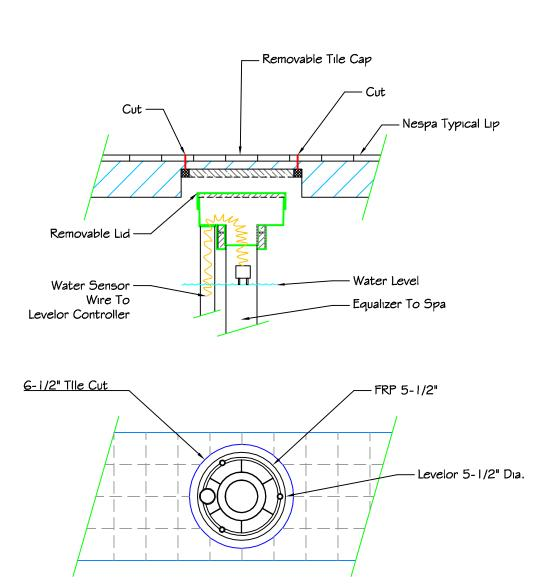
Note:

Conceptual schematic of spa equipment placement.Code and Mechanical compliance to be authorized by engineer.



ALL DIMENSIONS SUBJECT TO 1/4" TOLERANCES*

DWG TYPE SIZE DWG NO. REV NESPA ENTERPRISES INC. PORTLAND STATE UNIV LiledSpas A Waterfill 1 2800 Richter Ave. Suite C Oroville, CA 95966 Office: (530) 534-9910 Fax: (530) 534-9915 SCALE 1" = 1' DATE 11/27/2007 SHEET **PAGE 7 OF 14** E-Mail: sales@tiledspas.com Web Site: www.tiledspas.com These drawings, concepts, and details contained herein are the original proprietary designs of NESPA ENTERPRISES, developed over many years of experience in the pool and spa industry and as such are protected by the copyright laws of the United States Government. Reproduction of any of the above without written permission to do so by NESPA ENTERPRISES, is illegal.





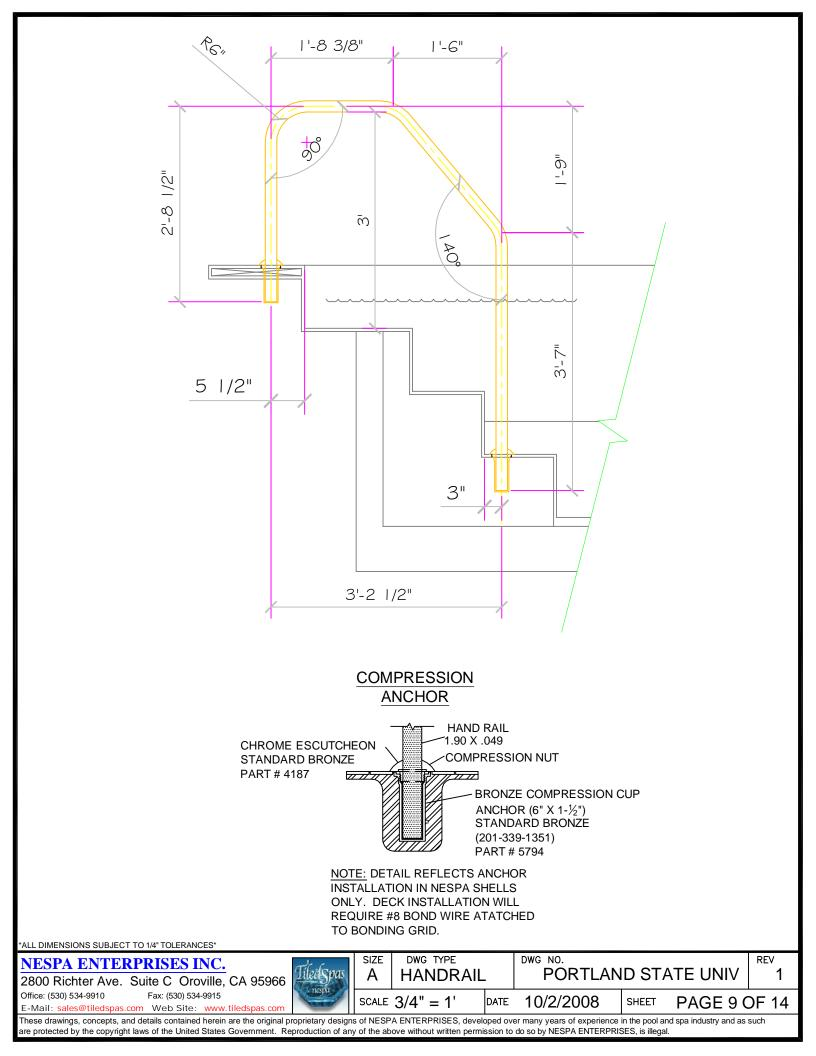
ALL DIMENSIONS SUBJECT TO 1/4" TOLERANCES

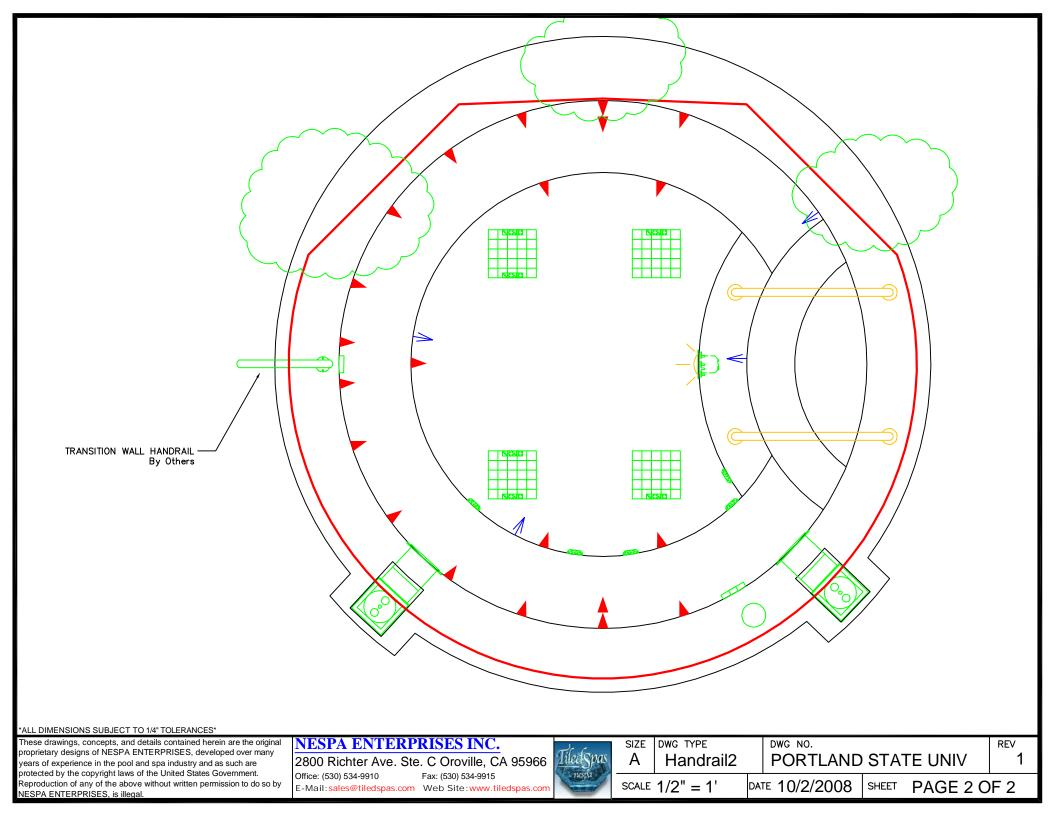
These drawings, concepts, and details contained herein are the original proprietary designs of NESPA ENTERPRISES, developed over many years of experience in the pool and spa industry and as such are protected by the copyright laws of the United States Government. Reproduction of any of the above without written permission to do so by NESPA ENTERPRISES, is illegal.

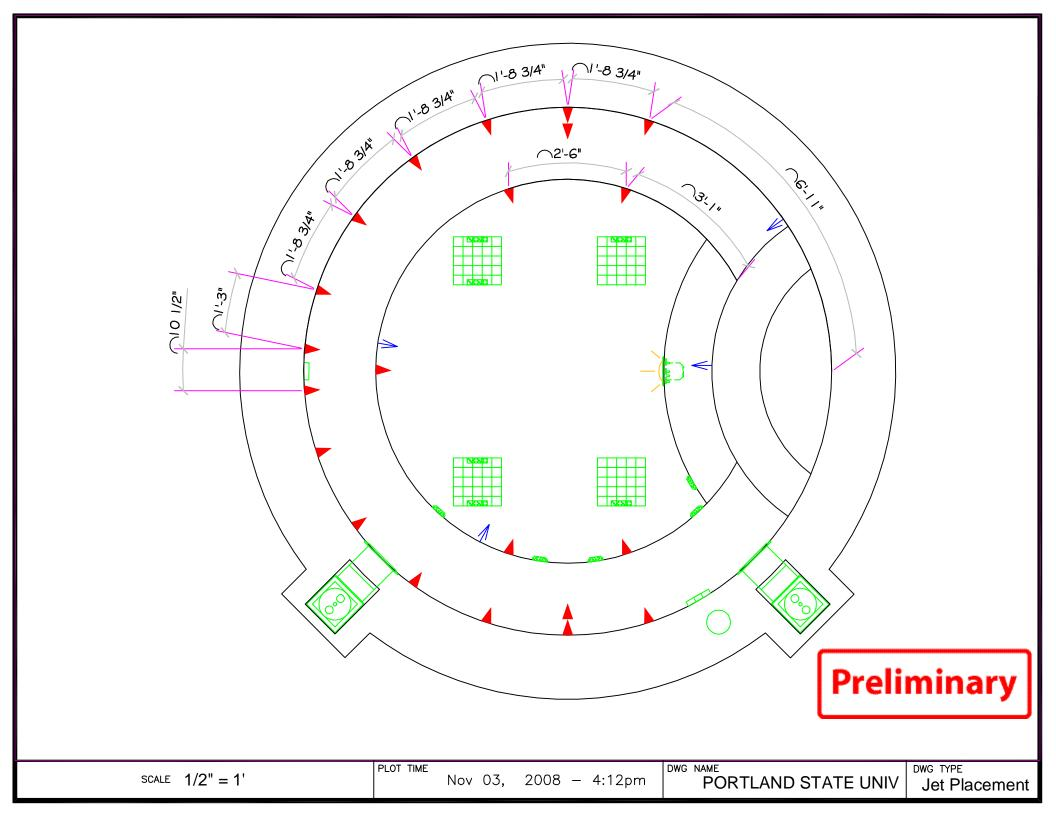
inal NESPA ENTERPRISES INC.

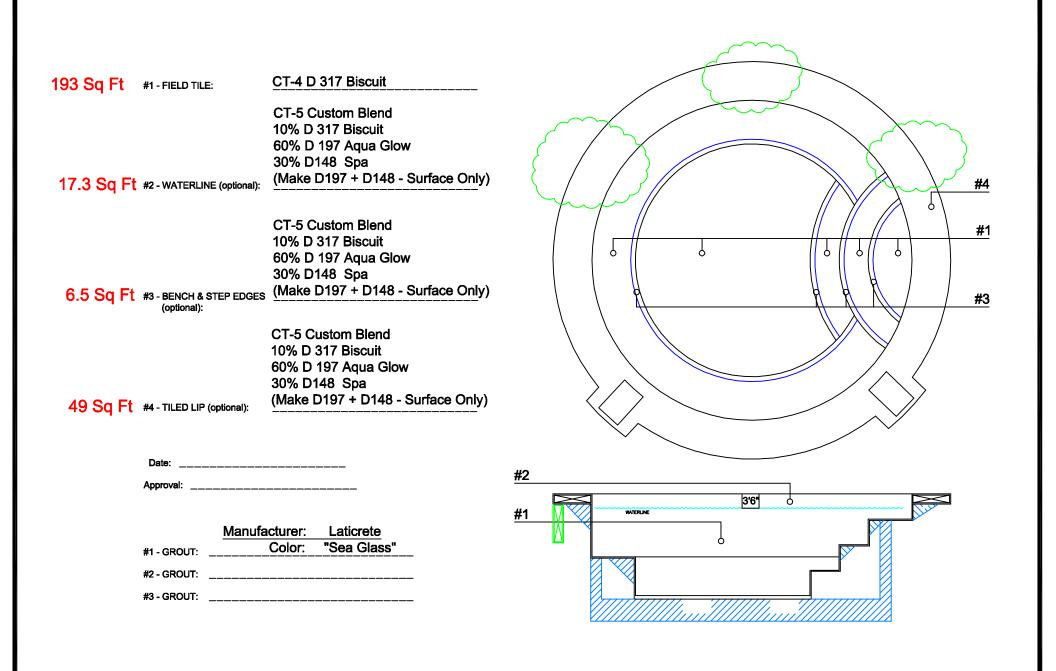
2800 Richter Ave. Ste. C Oroville, CA 95966 Office: (530) 534-9910 Fax: (530) 534-9915 E-Mail:sales@tiledspas.com Web Site:www.tiledspas.com

<u>TiledSpas</u>	SIZE DWG NAME A PORTLAND		STATE UNIV	DWG TYPE Levelor Deck Detail		
nespa	SCALE	2" = 1'	date 12/11/2007	SHEET	PAGE 8 OF 14	





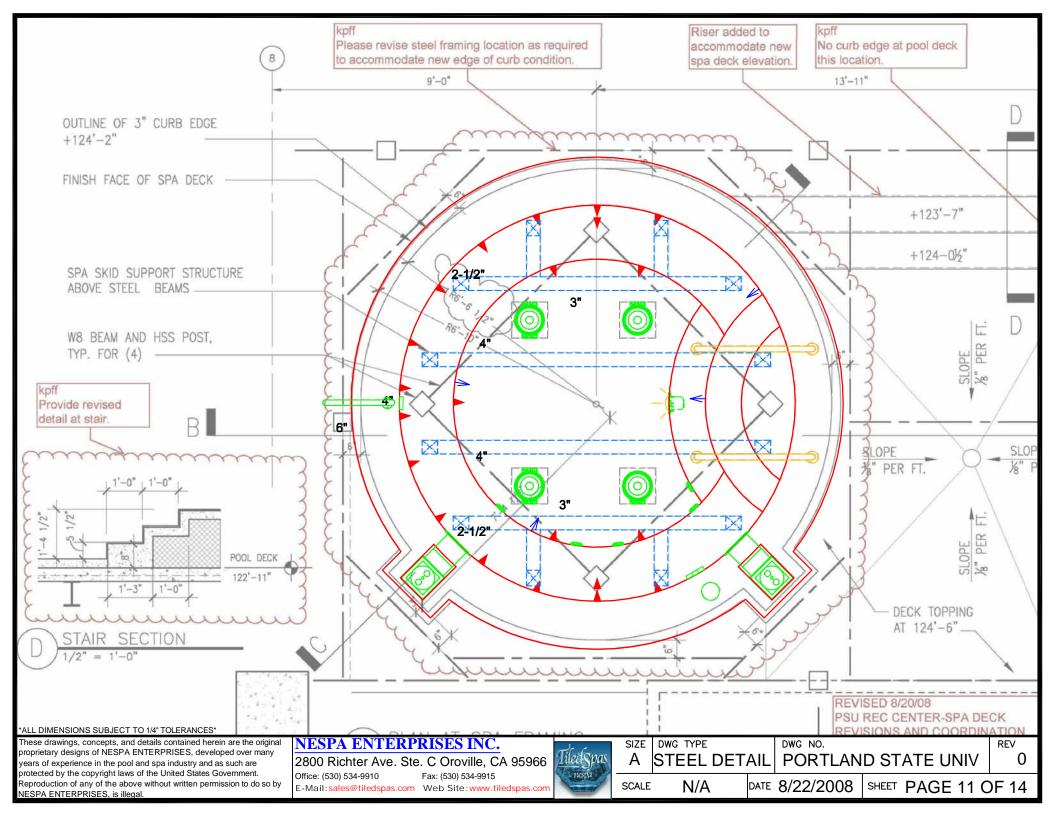


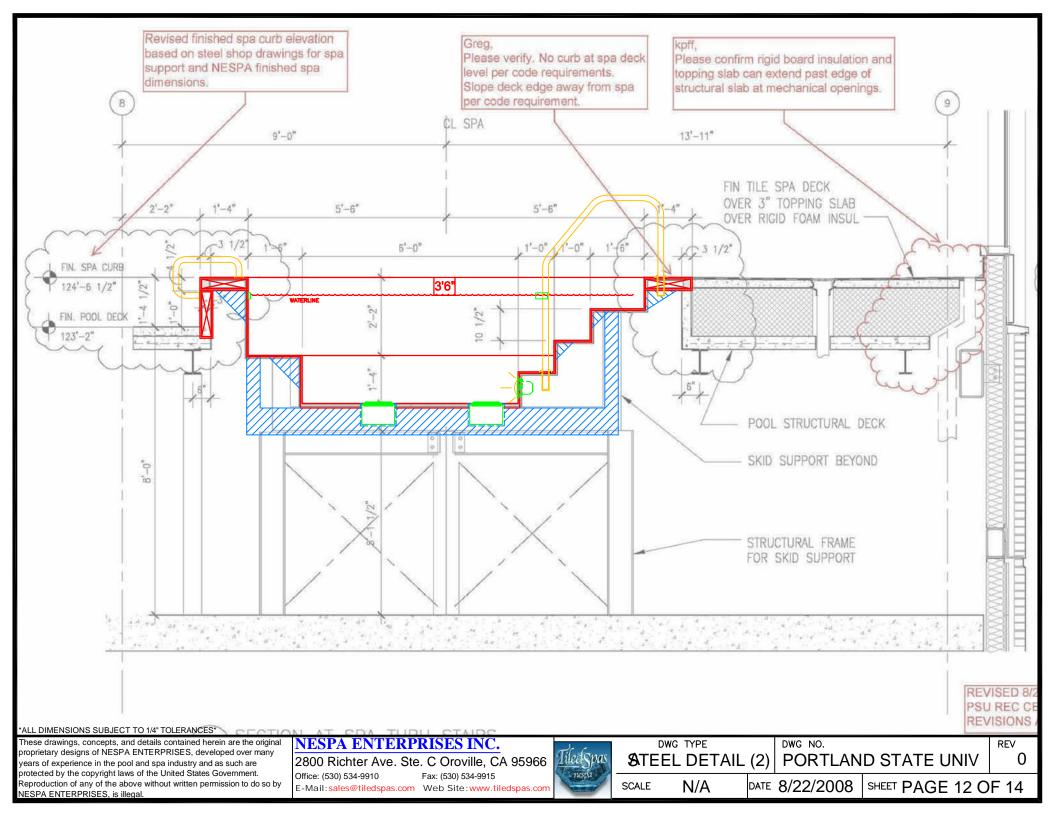


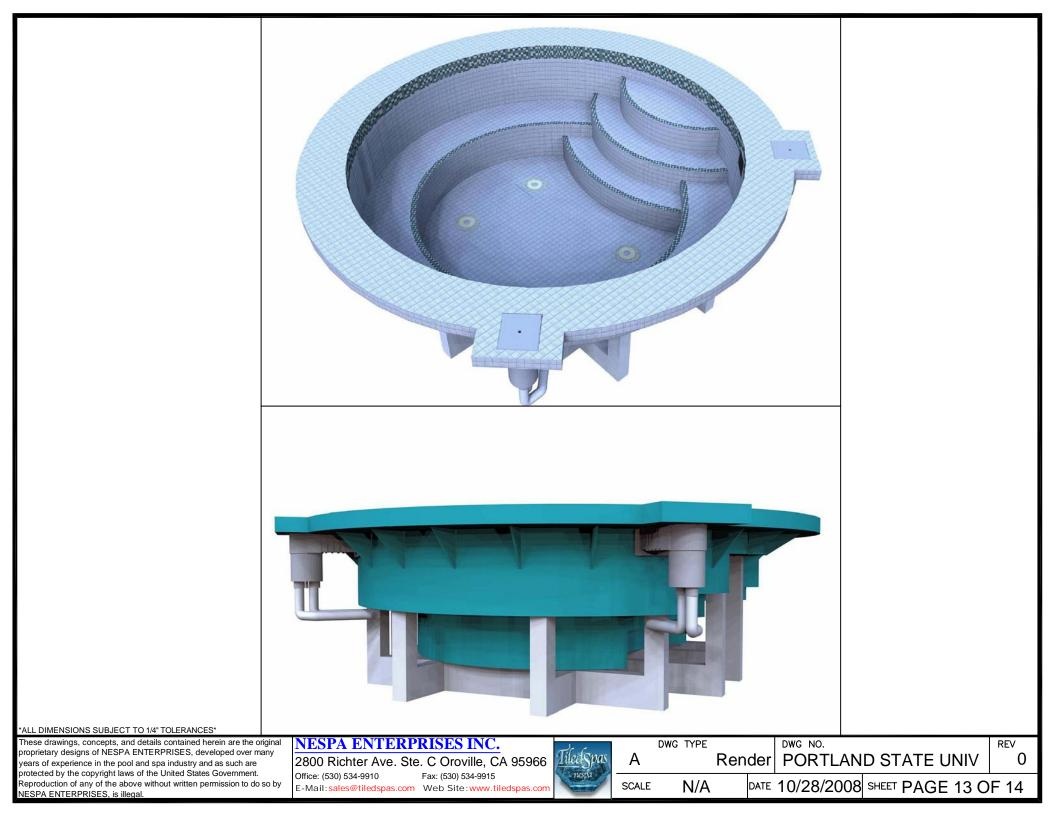
ALL DIMENSIONS SUBJECT TO 1/4" TOLERANCES


These drawings, concepts, and details contained herein are the origina proprietary designs of NESPA ENTERPRISES, developed over many years of experience in the pool and spa industry and as such are protected by the copyright laws of the United States Government. Reproduction of any of the above without written permission to do so by NESPA ENTERPRISES, is illegal.

nal ,	NESPA ENTERPRISES INC.	dec	SIZE	DWG TYPE	DWG NO.		REV
,	2800 Richter Ave. Ste. C Oroville, CA 9596	<u>liled</u> Spas	Α	TILE DETAIL	_ PORTLAND	STATE UNIV	3
bv	Office: (530) 534-9910 Fax: (530) 534-9915 E-Mail:sales@tiledspas.com Web Site:www.tiledspas.com	n	SCALE	N/A [[]	DATE 9/24/2008	SHEET PAGE 10 C	DF 14









These drawings, concepts, and details contained herein are the original proprietary designs of NESPA ENTERPRISES, developed over many years of experience in the pool and spa industry and as such are protected by the copyright laws of the United States Government. Reproduction of any of the above without written permission to do so by NESPA ENTERPRISES, is illegal.

NESPA ENTERPRISES INC.	Je c		DWG TYPE	DWG NO.		REV
2800 Richter Ave. Ste. C Oroville, CA 95966	<u>Iiled</u> Spas	А	Render ((2) PORTLAN	D STATE UNIV	0
Office: (530) 534-9910 Fax: (530) 534-9915 E-Mail: sales@tiledspas.com Web Site: www.tiledspas.com	nespa	SCALE	N/A D	ATE 8/15/2008	SHEET PAGE 14 O	F 14

