PLAN APPROVAL DOCUMENTATION DRAWING REVISION HISTORY SHEET 1 - SD (Spa Detail) **REV NOTE:** SHEET 2 - Infinity Edge Detail **REV NOTE:** SHEET 3 - SPA Layout **REV NOTE:** SHEET 4 - SPA Dimensions **REV NOTE:** SHEET 5 - SPA Render **REV NOTE:** I approve the above drawings X____ Date: Any changes to these plans from here forward shall be directed in writing to Nespa. SPA FABRICATION AUTHORIZATION Nespa's engineering and structural manufacturing departments may find it necessary to make slight adjustments (= 1") to your spa. This may include the size of the spa (OD/ID), tile cuts, depths, jet location, bench steps etc. These adjustments must be made in the primary stages of building the spa. The adjustments are generally made to ad structural and aesthetic integrity to the vessel. IE: balance of supporting gussets (exterior) and less tile cuts/ symmetrical cuts, grout lines, etc. (interior) Please initial next to the following number that describes your project needs. 1. YES, I understand adjustments need to be made. Nespa will use their expertise to make these adjustments as needed. I give them the authority to make changes. I will receive final accurate drawings prior to receipt of spa or spa hole construction (if changes were made to the size) 2. NO, No changes can be made even under 1". Dimensions are fixed. More tile cuts may be needed, Structural supports may be altered to accommodate. 3. Nespa will need to contact us for any changes to spa dimensions prior to continued s DWG NAME

NESPA ENTERPRISES INC.

2800 Richter Ave. Suite C Oroville, CA 95966

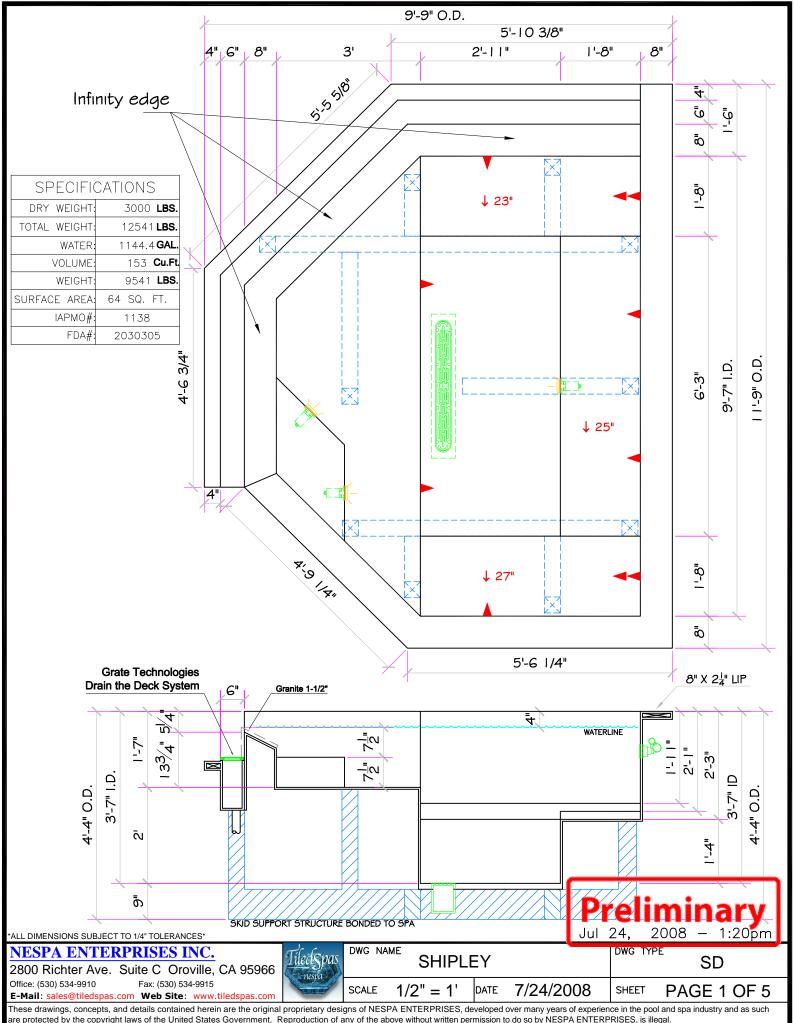
Office: (530) 534-9910 Fax: (530) 534-9915 E-Mail: sales@tiledspas.com Web Site: www.tiledspas.com

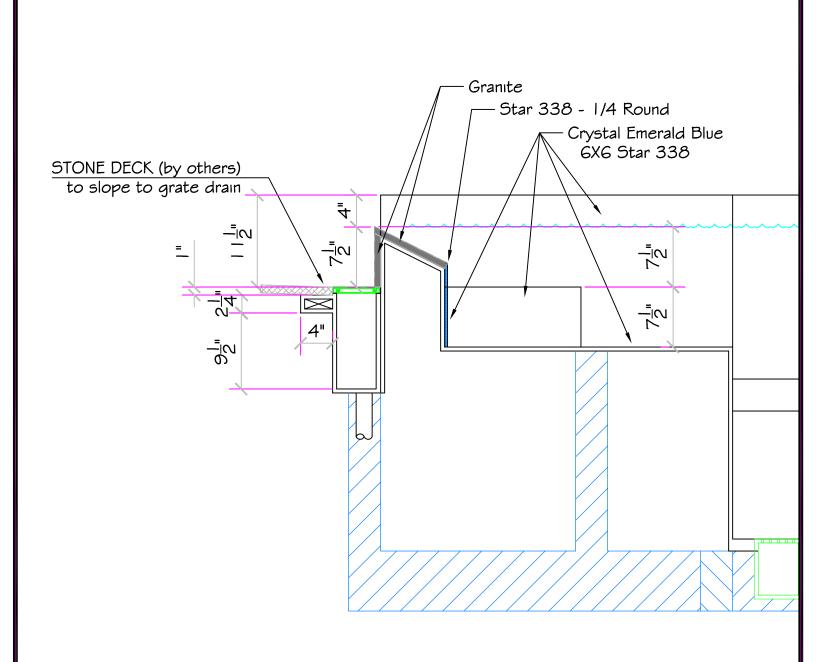


SHIPLEY

REV

SCALE N/A DATE 7/24/2008 SHEET Revision History





SHEET

ALL DIMENSIONS SUBJECT TO 1/4" TOLERANCES

NESPA ENTERPRISES INC.

2800 Richter Ave. Suite C Oroville, CA 95966

Office: (530) 534-9910 Fax: (530) 534-9915 E-Mail: sales@tiledspas.com Web Site: www.tiledspas.com

SCALE

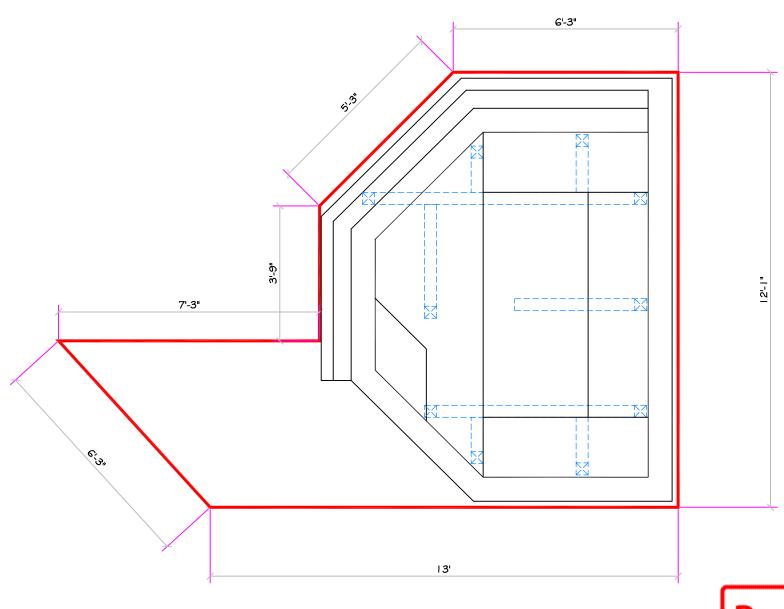
DWG NAME **SHIPLEY**

1" = 1'

7/22/2008 DATE

DWG TYPE Infinity Edge Detail PAGE 2 OF 5

These drawings, concepts, and details contained herein are the original proprietary designs of NESPA ENTERPRISES, developed over many years of experience in the pool and spa industry and as such are protected by the copyright laws of the United States Government. Reproduction of any of the above without written permission to do so by NESPA ENTERPRISES, is illegal.



Preliminary

Jul 24, 2008 - 1:20pm

ALL DIMENSIONS SUBJECT TO 1/4" TOLERANCES

These drawings, concepts, and details contained herein are the original proprietary designs of NESPA ENTERPRISES, developed over many years of experience in the pool and spa industry and as such are protected by the copyright laws of the United States Government. Reproduction of any of the above without written permission to do so by NESPA ENTERPRISES, is illegal.

NESPA ENTERPRISES INC.

2800 Richter Ave. Ste. C Oroville, CA 95966 Office: (530) 534-9910 Fax: (530) 534-9915

E-Mail:sales@tiledspas.com Web Site:www.tiledspas.com



SIZE

DWG NAME

SHIPLEY

PLEY

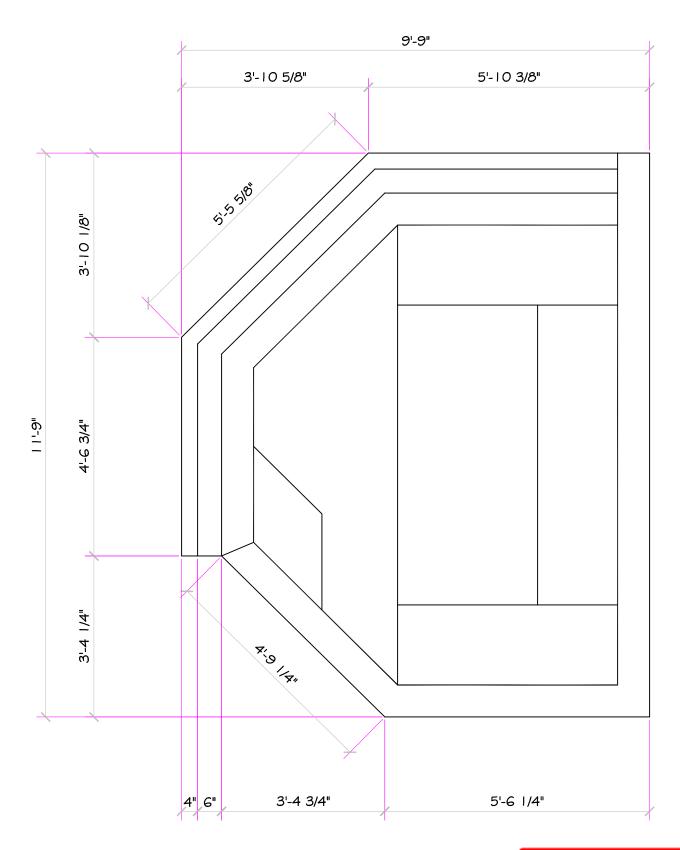
DWG TYPE
SPA Layout

SCALE 3/8" = 1'

DATE 7/22/2008

SHEET

PAGE 3 OF 5



Preliminary
Jul 24, 2008 – 1:20pm

DWG TYPE

ALL DIMENSIONS SUBJECT TO 1/4" TOLERANCES

NESPA ENTERPRISES INC.

2800 Richter Ave. Suite C Oroville, CA 95966

Office: (530) 534-9910 Fax: (530) 534-9915 **E-Mail**: sales@tiledspas.com **Web Site**: www.tiledspas.com

Tiled Spas

nespa

SCALE

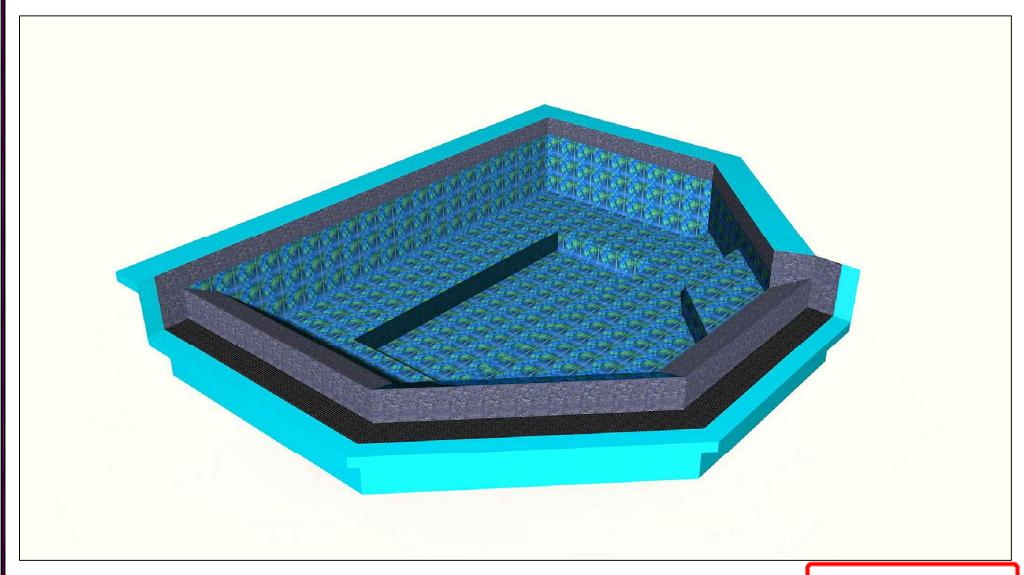
DWG NAME SHIPLEY

SCALE 1/2" = 1' DAT

DATE 7/22/2008

Spa Dims

SHEET PAGE 4 OF 5



Preliminary

Jul 24,

ALL DIMENSIONS SUBJECT TO 1/4" TOLERANCES These drawings, concepts, and details contained herein are the original proprietary designs of NESPA ENTERPRISES, developed over many years of experience in the pool and spa industry and as such are protected by the copyright laws of the United States Government. Reproduction of any of the above without written permission to do so by NESPA ENTERPRISES, is illegal.

NESPA ENTERPRISES INC. 2800 Richter Ave. Ste. C Oroville, CA 95966 Office: (530) 534-9910 Fax: (530) 534-9915

E-Mail:sales@tiledspas.com Web Site:www.tiledspas.com



SIZE Α

DWG NAME

N/A

SHIPLEY

DWG TYPE RENDER

SCALE

DATE 7/24/2008

SHEET

PAGE 5 OF 5

2008 - 1:20pm