SPECIFIC	CATIONS
SHELL WEIGHT:	2800 LBS.
WATER WEIGHT:	9329 LBS.
TOTAL SHELL & WATER WEIGHT:	12129.2 LBS.
WATER VOLUME:	187 Cu.Ft
WATER GALLONS:	1399 GAL.
SURFACE AREA:	75.0 SQ. FT.
ICC ES LISTED#:	PMG-1161
FDA#:	2030305





\*SKIDS SUPPLIED BY NESPA

### LIGHT NICHE



#### MAIN DRAIN



6" Round Hockey Puck AquaStar 6HPHAxxx Sumpless Suction Outlet Floor/Wall 224 GPM @ 6.3fps Complies w/ ANSI Code ASME A112.19.8-2007 & VGB 2008

#### SKIMMER



FRONT ACCESS SKIMMER, NSF APPROVED

# <u>JET</u>

HYDRO INLETS 1-1/2" WATER - 1-1/2" AIR HYDROAIR #10-5100 COMPLIES W/ ANSI CODE ASME A112.19.8-07 UL APPROVED

#### RETURN

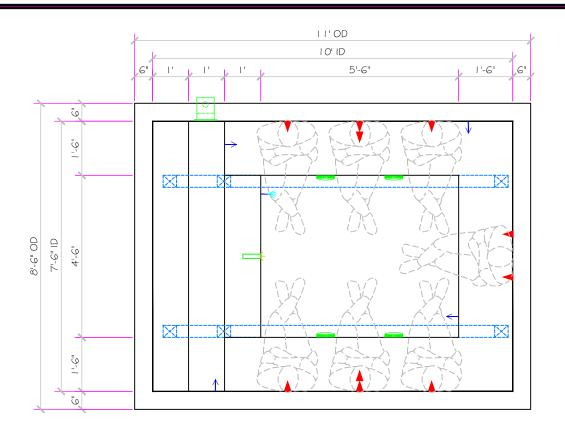
INLET FITTINGS 1-1/2" WALL TYPE W/ EYEBALL HYDROAIR #10-3500

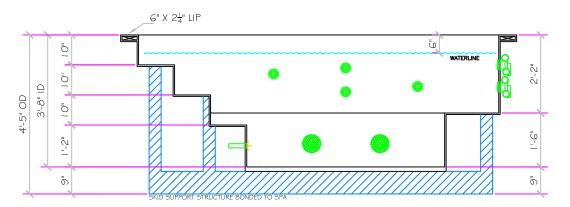
COMPLIES W/ ANSI CODE ASME A112.19.8-07 UL APPROVED

### FILL

INLET FITTINGS 1-1/2" WALL TYPE W/ EYEBALL

COMPLIES W/ ANSI CODE ASME A112.19.8-07 UL APPROVED





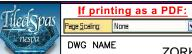
All drawing dimensions supplied by NESPA ENTERPRISES INC. are for reference only. All CAD files were created using AutoCAD file (\*dwg.) and were provided as a service to our customers using AutoCAD. Errors sometimes occur during this process and with software incompatibility upon opening a file. NESPA ENTERPRISES INC. and/or any authorized distributor of our products will not be held responsible for problems arising from files which have been converted and does not warranty the documents against deficiencies or typographical errors of any kind. We recommend that all measurements are verified with actual physical product before any custom fabrication in the field occurs.

These drawings, concepts, and details contained herein are the original proprietary designs of NESPA ENTERPRISES INC. developed over many years of experience in the industry and as such are protected by the copyright laws of the United States Government. Reproduction of any of the above without written permission to do so by NESPA ENTERPRISES INC., is illegal

# NESPA ENTERPRISES INC.

2800 Richter Ave. Ste. C Oroville, CA 95966

Office: (530) 534-9910 Fax: (530) 534-9915 E-Mail: jim@tiledspas.com Web Site: www.tiledspas.com



SCALE 3/8" = 1'

1/2 1/4

ALL DIMENSIONS SUBJECT TO 1/4" TOLERANCES DWG TYPE

SD

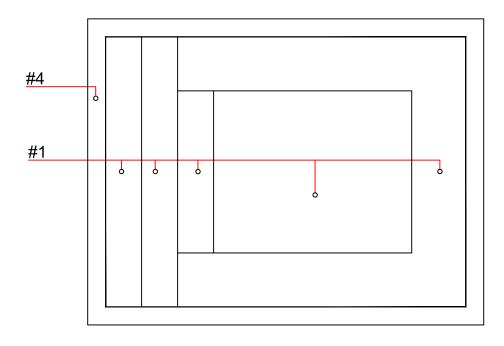
3/4 SHEET DATE

**ZORKENDORFER** 

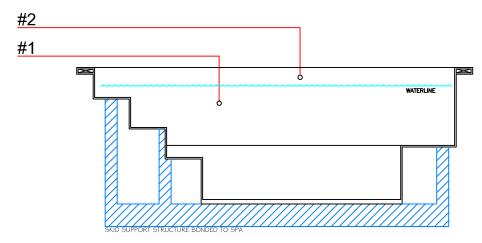
6/17/2013 PAGE 1 OF 2

**PRELIMINARY** 

#1 - FIELD TILE:	Golden Plain 2 X 2	
#2 - WATERLINE (optional):		
· · /		
#3 - BENCH & STEP EDGES (optional):		
#4 - TILED LIP (optional):		
Date:		
Approval:		
#1 - GROUT:		
#2 - GROUT:		
#2 CDOLLT.		







All drawing dimensions supplied by NESPA ENTERPRISES INC. are for reference only. All CAD files were created using AutoCAD file (\*dwg.) and were provided as a service to our customers using AutoCAD. Errors sometimes occur during this process and with software incompatibility upon opening a file. NESPA ENTERPRISES INC. and/or any authorized distributor of our products will not be held responsible for problems arising from files which have been converted and does not warranty the documents against deficiencies or typographical errors of any kind. We recommend that all measurements are verified with actual physical product before any custom fabrication in the field occurs.

**PRELIMINARY** ALL DIMENSIONS SUBJECT TO 1/4" TOLERANCES

These drawings, concepts, and details contained herein are the original proprietary designs of NESPA ENTERPRISES INC. developed over many years of experience in the industry and as such are protected by the copyright laws of the United States Government. Reproduction of any of the above without written Description to do so by NESPA ENTERPRISES INC., is illegal. E-Mail: jim@tiledspas.com Web Site: www.tiledspas.com

## NESPA ENTERPRISES INC.

2800 Richter Ave. Ste. C Oroville, CA 95966

Office: (530) 534-9910 Fax: (530) 534-9915





SCALE 3/8" = 1'

1/2 3/4 1/4 DATE

DWG TYPE TILE SHEET

**ZORKENDORFER** 6/17/2013

PAGE 2 OF 2