




## **Introducing** The most energy-efficient pump in its class



# All new, from the inside out



Now there's a pool pump for demanding high-capacity applications that's energy-efficient, whisper-quiet and dependable: the new WhisperFlo $\mathbf{X}\mathbf{F}^{\mathsf{T}}$  high performance pump.

#### Driven by new ideas

Our engineers left the old assumptions behind. Calling on the latest computer-aided engineering tools, they developed a proprietary design that was completely rethought from the inside out. They achieved a level of streamlined fluid flow and precision manufacturing that simply wasn't possible in the past. And when their work was done, they had created the all-new WhisperFlo**XF** high performance pump—the most energy-efficient pump ever offered in its class.

#### The power to do more

The new WhisperFlo**XF** pump is the most efficient, technologically advanced WhisperFlo<sup>®</sup> pump we have ever manufactured. With outstanding performance from both a maximum-flow and mean-flow perspective, it's an ideal choice for commercial pools, as well as residential pools with waterfalls, slides and other water features.

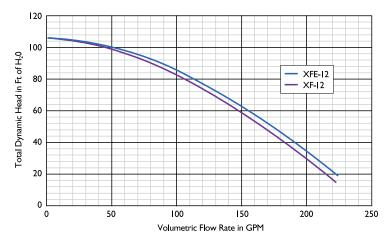


Extra-large basket needs less emptying; smooth surface allows easy debris removal




Proprietary hydraulic isolator satisfies the competing priorities of smooth priming and optimally efficient operation

#### **Performance Curves**







Cam and Ramp<sup>™</sup> lid makes inspection and cleaning simple and quick

Built-in handle for easy installation

New 2.5" or 3" union connectors included

Oversized strainer basket extends time between cleanings

### High capacity meets high efficiency

With half a century's worth of dependable service to their credit, Pentair Water Pool and  $\operatorname{Spa}^{@}$  (''Pentair'') pumps have been the first choice for over two million pool owners. Now the new WhisperFlo $\mathbf{X}\mathbf{F}^{^{\mathrm{TM}}}$  high performance pump—the most powerful and energy-efficient WhisperFlo $^{@}$  pump in Pentair history—continues the tradition of installer-friendly design and hassle-free service life.

- New union connectors included—connects directly to 2.5" or 3" plumbing.
- Drop-in replacement for all WhisperFlo models.
  Simple replacement for Challenger® pumps.\*

- See-through lid makes basket inspection fast and easy.
- User-friendly Cam and Ramp<sup>™</sup> lid removes easily and locks in place quickly with a quarter-turn.
- External port threads and included tool-free unions require only hand tightening for a perfect fit.
- Easy-carry handle is a back-saver at the equipment pad.

#### **Available from:**



Because **reliability** matters most <sup>®</sup>

www.pentairpool.com Phone: 800-831-7133

<sup>\*</sup>Riser base required for Challenger replacements— Part # 400012 available separately.